

Wednesday, May 22, 2019

Market Themes/Strategy/Trading Ideas

- With risk appetite recovering (US curbs on Huawei lifted temporarily), the dollar was a story of two halves as the AUD (and NZD) slipped in the wake of a dovish RBA and the GBP was weighed by negative Brexit static, while firmer US yields lifted the USD-JPY. Meanwhile, still supported crude lifted the NOK and the CAD higher. Positive EM/EZ/US equities saw the FXSI (FX Sentiment Index) shading lower (for the 2nd consecutive session) within Risk-Neutral territory.
- While asset markets may continue to vacillate according to Sino-US headline risks, we will also continue to watch the cue cards from central banks. The Fed's Rosengren and Bullard were essentially neutral on Monday while the latter noted that December's rate hike was perhaps "overdone". FOMC meeting minutes (1800 GMT) and comments from the ECB's Draghi today (0730 GMT) may provide more fuel for volatility.
- **Staying selective.** In the interim, despite some stabilization in risk appetite levels, investors may remain selective and appeal to idiosyncratic factors with respect to different currencies. To this end, stay with a heavy AUD-USD and GBP-USD profile and a supported tone for the USD-JPY.



Fade upticks. EUR-USD may continue to drip (not in a good way) lower in the current dollar environment. This would be in spite of supported short term implied valuations. 1.1130 may continue to beckon with 1.1200 seen capping, especially if market receives any dovish cues from the ECB these few sessions.

Treasury Research & Strategy

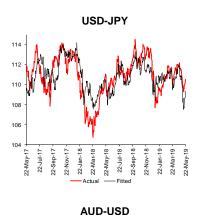
Emmanuel Ng

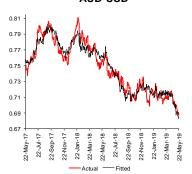
+65 6530 4037 ngcyemmanuel@ocbc.com

Terence Wu

+65 6530 4367 TerenceWu@ocbc.com







Underpinned for now. Positive US equities and supportive US rates may continue to keep USD-JPY underpinned in the near term. As such, the pair may attempt to float above its 100-day MA (110.53) towards the 55-day MA (111.05), risk appetite permitting.

Dovish, really. Dovish comments from the RBA's Lowe (entertaining prospects for a rate cut) further undermined the AUD on Tuesday. Short term implied valuations for the pair continue to decay and with the pair now circulating at sub-0.6900 levels, the next support is not expected till 0.6855.

GBP-USD 1.43 1.38 1.33 1.28 1.23 22-Mar-18 22-May-18 22-Jul-18 22-May-17 22-Jul-17 22-Sep-17 22-Jan-18 22-Sep-18 22-Nov-18 22-Nov**Slippery.** A new Brexit plan from PM May failed to generate sufficient positivity. Ahead of the EU Parliamentary elections on Thursday. Political malaise will be expected to continue to weigh on cable at this juncture despite static short term implied valuations. Already on the cusp of 1.2700, expect gravity to drag the pair towards 1.2660.

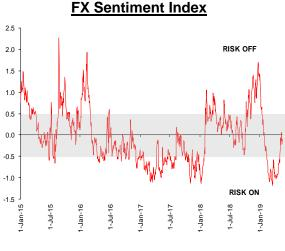


Topping out? Deflating trade tensions on the Canadian front may continue to imbue positive sentiment to the loonie with short term implied valuations for USD-CAD also stepping lower. If the key 1.3400 neighborhood is breached convincingly expect heightened prospects for 1.3350 in a hurry.



Asian Markets

- USD-Asia: Some stability in the RMB complex? USD-CNH consolidated lower at sub-6.9400 levels on Tuesday, despite ongoing hostile rhetoric on between the US and China. The USD-CNY morning fix came in at 6.8992 today, staying sub-6.9000 despite the USD-CNY and USD-CNH at loftier levels. Expect the recent run of lower-than-expected morning fix may serve to slow down the ascent in the pairs for now. Meanwhile, expect the Asian currencies to attempt to draw strength from the RMB complex and recovering risk sentiments. Nevertheless, we expect USD resilience to still dominate for now.
- Mixed 1Q 2019 GDP prints from Thailand and Singapore on Tuesday underlined the soft macro undertones in Asia. Structurally, a silver lining for the region, perhaps, is that the Indonesian (official results released) and Indian (by exit-polls, official result 23 May) elections returned the incumbents to power. Near term, however, expect some volatility for the USD-IDR and USD-INR as the political outcomes are digested.
- Note of caution. With global uncertainty not seen subsiding materially in the near term, note that short-end (realized) EM FX vols have picked up in tandem. This we feel will continue to impinge on the vol/carry proposition with respect to EM/Asia FX, forcing investors to be increasingly discerning.
- USD-SGD: Path of least resistance may still be higher. The SGD NEER stabilized at +1.29% above its perceived parity (1.3949), as NEER-implied USD-SGD remained static on the day. The 1.3780/00 levels are within sight for the USD-SGD, although the pair may retreat if the USD-CNH consolidates lower from current levels. The 200-week MA (1.3732) should cushion any fall in the interim. Elsewhere, note that the MAS reiterated that the current policy stance is appropriate for the cautious macro outlook.



Source: OCBC Bank

	S2	S1	Current	R1	R2	
EUR-USD	1.1112	1.1136	1.1164	1.1200	1.1238	
GBP-USD	1.2685	1.2700	1.2718	1.2800	1.2957	
AUD-USD	0.6854	0.6865	0.6883	0.6900	0.7058	
NZD-USD	0.6480	0.6500	0.6504	0.6600	0.6693	
USD-CAD	1.3391	1.3397	1.3399	1.3400	1.3504	
USD-JPY	109.02	110.00	110.60	111.00	111.03	
USD-SGD	1.3653	1.3700	1.3774	1.3789	1.3794	
EUR-SGD	1.5271	1.5300	1.5378	1.5400	1.5419	
JPY-SGD	1.2253	1.2400	1.2454	1.2500	1.2563	
GBP-SGD	1.7488	1.7500	1.7518	1.7600	1.7689	
AUD-SGD	0.9442	0.9446	0.9481	0.9500	0.9592	
Gold	1266.00	1267.68	1273.30	1289.92	1299.36	
Silver	14.30	14.33	14.39	14.40	14.90	
Crude	62.14	62.60	62.63	62.70	64.54	
Source: OC						



Trade Ideas

	Inception B/S		Currency	Spot/Outright	Target Stop/Trai	ling Stop Rationale		
	TACTICAL							
1	14-May-19		S	AUD-JPY	76.12	73.90 77.20	Escalating Sino-US trade tensions	5
	STRUCTURA	L						
2	19-Mar-19 Long 2M USD-SGD 25-delta strangle Spot ref: 1.3508; Strikes: 1.3618, 1.3371; Exp: 16/05/19; Cost: 0.41%				Relatively depressed vol surface ahead of imminent global headline risks			
	RECENTLY	CLOSED TRAD	DE IDEAS	S				
	Inception	Close	B/S	Currency	Spot	Close	Rationale	P/L (%)
1	15-Apr-19	24-Apr-19	В	AUD-USD	0.7167	0.7055	5 Near term recovery in global macro sentiment	-1.61
2	24-Apr-19	03-May-19	S	GBP-USD	1.2933	1.3155	Sutained Brexit uncertainty and pressure to oust PM May	-1.64
	<u> </u>							



This publication is solely for information purposes only and may not be published, circulated, reproduced or distributed in whole or in part to any other person without our prior written consent. This publication should not be construed as an offer or solicitation for the subscription, purchase or sale of the securities/instruments mentioned herein. Any forecast on the economy, stock market, bond market and economic trends of the markets provided is not necessarily indicative of the future or likely performance of the securities/instruments. Whilst the information contained herein has been compiled from sources believed to be reliable and we have taken all reasonable care to ensure that the information contained in this publication is not untrue or misleading at the time of publication, we cannot guarantee and we make no representation as to its accuracy or completeness, and you should not act on it without first independently verifying its contents. The securities/instruments mentioned in this publication may not be suitable for investment by all investors. Any opinion or estimate contained in this report is subject to change without notice. We have not given any consideration to and we have not made any investigation of the investment objectives, financial situation or particular needs of the recipient or any class of persons, and accordingly, no warranty whatsoever is given and no liability whatsoever is accepted for any loss arising whether directly or indirectly as a result of the recipient or any class of persons acting on such information or opinion or estimate. This publication may cover a wide range of topics and is not intended to be a comprehensive study or to provide any recommendation or advice on personal investing or financial planning. Accordingly, they should not be relied on or treated as a substitute for specific advice concerning individual situations. Please seek advice from a financial adviser regarding the suitability of any investment product taking into account your specific investment objectives, financial situation or particular needs before you make a commitment to purchase the investment product. OCBC and/or its related and affiliated corporations may at any time make markets in the securities/instruments mentioned in this publication and together with their respective directors and officers, may have or take positions in the securities/instruments mentioned in this publication and may be engaged in purchasing or selling the same for themselves or their clients, and may also perform or seek to perform broking and other investment or securities-related services for the corporations whose securities are mentioned in this publication as well as other parties generally.

This report is intended for your sole use and information. By accepting this report, you agree that you shall not share, communicate, distribute, deliver a copy of or otherwise disclose in any way all or any part of this report or any information contained herein (such report, part thereof and information, "Relevant Materials") to any person or entity (including, without limitation, any overseas office, affiliate, parent entity, subsidiary entity or related entity) (any such person or entity, a "Relevant Entity") in breach of any law, rule, regulation, guidance or similar. In particular, you agree not to share, communicate, distribute, deliver or otherwise disclose any Relevant Materials to any Relevant Entity that is subject to the Markets in Financial Instruments Directive (2014/65/EU) ("MiFID") and the EU's Markets in Financial Instruments Regulation (600/2014) ("MiFIR") (together referred to as "MiFID II"), or any part thereof, as implemented in any jurisdiction. No member of the OCBC Group shall be liable or responsible for the compliance by you or any Relevant Entity with any law, rule, regulation, guidance or similar (including, without limitation, MiFID II, as implemented in any jurisdiction).

Co.Reg.no.:193200032W